

■ DIRECTORS, OFFICERS AND PROFESSIONAL ADVISERS

DIRECTORS



P.D. Hill-Wood



K I Friar OBE



I.E. Gazidis



Sir Chips Keswick



E.S. Kroenke



Lord Harris of Peckham



MANAGER

A Wenger OBE

SECRETARY

D Miles

CHIEF FINANCIAL

OFFICER

S W Wisely ACA

AUDITOR

Deloitte LLP Chartered Accountants London EC4A 3BZ

BANKERS

Barclays Bank plc 1 Churchill Place London E14 5HP

REGISTRARS

Capita IRG plc The Registry 34 Beckenham Road Beckenham Kent BR3 4TU

SOLICITORS

Slaughter & May One Bunhill Row London EC₁Y 8YY

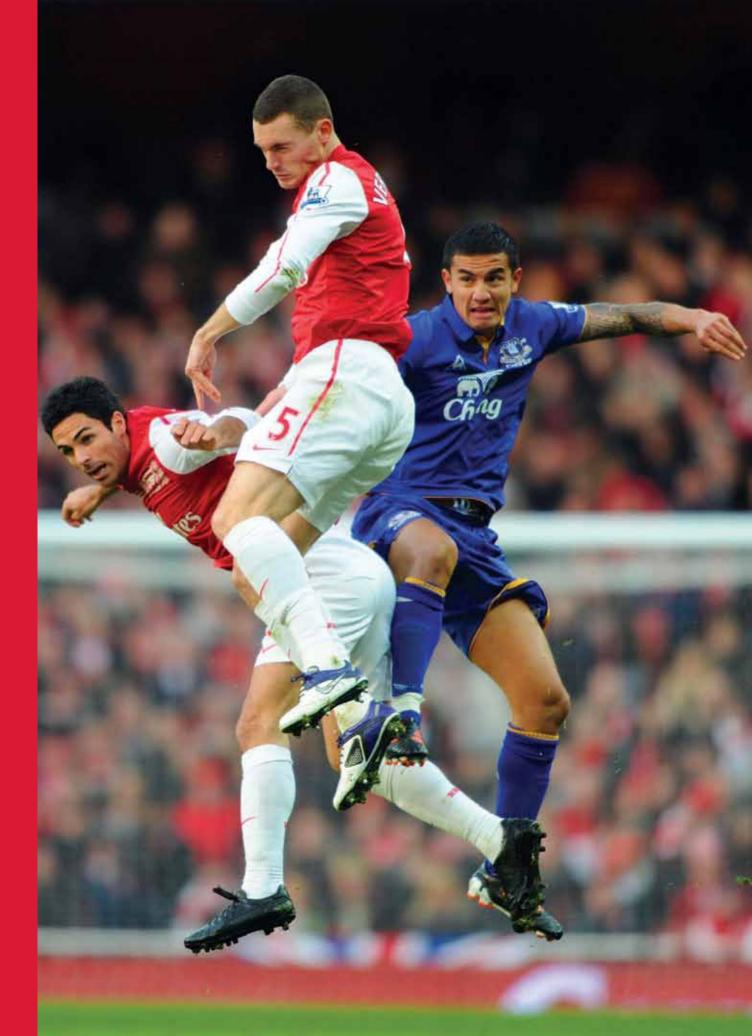
REGISTERED OFFICE

Highbury House 75 Drayton Park London N5 1BU

COMPANY REG

No. 4250459 England











Page 02 Directors, Officers & Advisers

Page o6 Financial Highlights

Page 08 Chairman's Report

Page 10

Page 28

Page 32

Page 34

Page 35

Page 37

Page 40

Page 66

Chief Executive's Report

Page 16 Financial Review

Page 22 Season Review 2011/12

The Arsenal Foundation

Directors' Report

Corporate Governance

Remuneration Report

Page 36 Independent Auditor's Report

Consolidated Profit & Loss Account

Page 38 Balance Sheets

Page 39 Consolidated Cash Flow Statement

Notes to the Accounts

Five Year Summary






■ 06 ARSENAL HOLDINGS PLC

	2012	2011
	£m	£m
Revenue		
Football	235.3	225.4
Property	7.7	30.3
Group	243.0	255.7
Wage Costs	143.4	124.4
Operating Profit		
(excluding player trading, exceptiona	ıl	
items and depreciation)		
Football	32.3	45.8
Property	2.2	4.7
Group	34.5	50.5
Profit on player sales	65.5	6.3
Group profit before tax	36.6	14.8
Financing		
Cash	153.6	160.2
Debt	(252.5)	(258.0)
Net Debt	(98.9)	(97.8)







am pleased to open my report to shareholders by confirming that the Group has delivered another healthy set of full year results. As I have said before, this is important as it maintains the platform from which the Club can continue to build and succeed on the pitch.

Everyone on the Board is firmly committed to our self-financing approach and it is one we will continue to pursue. We remain convinced it is in the best interests of Arsenal Football Club in both

the short and long term and that has to be our primary concern.
UEFA's new financial regulations have added a further emphasis to the need for a sound financial model. We have great unity and solidity around the Board table and this resolve and team spirit is present throughout the Club and

has contributed to delivering 15 consecutive seasons of Champions League football; a rare achievement and one of which we should all be very proud.

As you will read elsewhere in this report, despite a tough economic backdrop, we have grown our football revenues. This is pleasing because growth is an essential target for the Group if we are to continue to compete at the top of the game here in England and in Europe.

Turning to the past season, which marked our 125th anniversary, the team produced a terrific run of form from the autumn onwards to achieve third place in the Premier League and secure Champions League football for the 2012/13 season. The arrival of some experienced players brought additional resolve to the side and helped

offset the disappointing loss of Jack Wilshere who missed the entire season through injury. Robin van Persie led the side superbly, scoring 30 Premier League goals, and while we made the difficult decision to transfer him, we wish him well in the future.

We saw Wojciech Szczesny establish himself as our first-choice goalkeeper and were excited by the youthful exuberance of Alex Oxlade-Chamberlain. In keeping with our long tradition of encouraging young talent, we also saw Aaron Ramsey return successfully after injury and welcomed Carl Jenkinson, Francis Coquelin and Emmanuel Frimpong into the first

PRODUCED A TERRIFIC RUN OF FORM FROM AUTUMN⁹⁹





team squad.

Whilst youth was very much to the fore we were delighted to welcome back an old friend in the shape of Thierry Henry. It was great to see him back in the Arsenal colours, delighting us all with that goal against Leeds United in the FA Cup. It was a special moment.

Ironically Thierry had been with us just a few weeks earlier when we unveiled tribute statues to him, Tony Adams and Herbert Chapman as part of our 125th anniversary celebrations.

Our Champions League run ended in the Round of 16 in a dramatic match against AC Milan. 4-0 down from the first leg, the team almost pulled off a remarkable comeback in a thrilling night at the Emirates Stadium, eventually losing out 4-3 on

aggregate. We went out of the FA Cup in the fifth round away at Sunderland and at the quarter-final stage of the Carling Cup, when a young team lost narrowly at home to Manchester City.

Everything remained very tense in the Premier League with important victories at home to Tottenham and Newcastle which remain vivid in the memory. Ultimately third place was secured with victory at West Bromwich Albion on the final day of the season.

That final day victory also marked the retirement of Pat Rice after 44 years' service to the Club as a player and coach. His contribution over those years has been immense and he will always be part of the fabric of this Club. We wish him a relaxing and happy retirement.

Away from the football you will read in the following pages that we have reported a profit before tax of £36.6 million (2011 - £14.8 million).

We have invested further in the team and in the Club's infrastructure as a whole and this will continue. That is why our activities to increase revenue are important. Increased revenues allow us to continue to be competitive and to keep pace with the ever present cost pressures in the game.

I am pleased at the progress being made on our commercial agenda. New partners have joined the Arsenal family and I am confident we will see further commercial growth over the next few years. Arsenal has a name and fanbase which extends around the world and which represents an attractive proposition to both our existing and potential new business partners.

Another important feature of the year was the launch of the Arsenal Foundation. This is a

66MOST

IMPORTANTLY

I WOULD LIKE

TO THANK OUR

LOYAL FANS 99

fundraising and grant-making organisation which will help to grow the reach and impact of the many and varied community and charitable programmes which the Club supports. In addition, we enjoyed a successful first year of our global partnership with Save the Children. More information on

our community activities can be found on page 28.

Finally and most importantly, I would like to thank our loyal fans. Your strength of support grew through the season and was an important factor in securing our position in the Champions League. I know the vast majority of you are proud about how we run the Club and how we play under Arsène Wenger's guidance. I thank you for your continued support.

I also thank my fellow directors, our management team and entire staff for all their hard work and dedication over the last year. We stuck together as a team on and off the pitch and were stronger for it. I also fully recognise the support and contribution from our commercial partners.

I look forward to welcoming you all again to Emirates Stadium over the course of the new season.

Sten-lood

P D Hill-Wood

Chairman



Arsenal

Overview

Throughout its history Arsenal Football Club has set and operated to the highest standards, both on and off the pitch. That has often meant refusing to follow the crowd and sticking to our principles. It is an approach which has served us well over the past 125 years and it is an approach which I believe is even more important today as we see clubs struggling to keep pace with the financial demands of the modern game.

We have faced criticism for sticking to our philosophy of living sustainably within our financial means rather than reaching out for a quick fix injection of money to solve all our supposed problems. But how much is enough to outspend others who have seemingly limitless

means? We can and will forge our own path to success and avoid the many examples of clubs across Europe struggling for their very survival after chasing the dream and spending beyond their means.

and spending beyond their means.
Football is moving powerfully in our direction. This season is the first in which UEFA's Financial Fair
Play ('FFP') regulations come into effect.
These regulations have support from all the leading clubs in Europe and UEFA have assured clubs that the rules will be implemented rigorously. I believe there is already evidence of changing behaviour from many clubs and this is good for football.

TO OUR
MANAGER

Ongoing I

We are

In addition there are continuing discussions at the Premier League towards the introduction of similar measures domestically, designed to ensure that all Premier League clubs operate within their means.

Clubs, fans and other stakeholders in the game are demanding a more rational financial approach and this reinforces our conviction that our Club is strongly placed to succeed over the long term. We have qualified for the Champions League for the 15th season in a row whilst off the pitch we have a business strategy and

infrastructure that is helping us to grow our revenues. This revenue growth will provide sustainable funds for future investment in the team whilst keeping within the FFP requirements.

I want to be clear that the money we generate is available to our manager, Arsène Wenger, and that he quite rightly makes the decisions regarding how to invest those funds based on his extensive football knowledge, experience and judgement. Over the years, his decisions and his management have propelled us to the top of the game in Europe (currently ranked sixth by UEFA) while playing some of the most attractive football in the world.

Looking to the current campaign we are pleased with the strength in depth we have

across the squad. We have added some top quality players in the shape of Santi Cazorla, Lukas Podolski and Olivier Giroud, and they will be supplemented by the returns from injury of Abou Diaby and Jack Wilshere and the continued emergence of young talent in line with our

ongoing philosophy.

66THE MONEY

WE GENERATE

IS AVAILABLE

We are confident in our ability to have a successful season. Everyone at Arsenal, Board members and staff alike, want the Club to be successful and to make our supporters proud. That is our focus every day. That is why we are here.

On the pitch

The Club's 125th anniversary season had us all on the edge of our seats as it went right to the final kick of the final game. The fact the team finished third and qualified for the Champions League for the 15th season running was a tremendous feat given our challenging start to the Premier League season. Qualifying for the Champions League almost seems to be taken for granted at Arsenal but we should never under-estimate the achievement, particularly

in the increasingly competitive landscape within the Premier League.

In many ways one of our biggest games of the season came way back in early August when we travelled to Udinese for the Champions League qualifier second leg. A hard-fought victory, over a team which went on to compete for the Italian title, was crucial and gave us the platform for another exciting campaign of Champions League football which ultimately ended in dramatic fashion against AC Milan in the Round of 16.

In the Barclays Premier League a magnificent run of form from October to February pulled us into the Champions League qualification race.

Over that spell our results and form were as good as any team in the League. Central to that

achievement was Robin van Persie's remarkable run of goal-scoring and none of us should forget the memorable return by Thierry Henry who gave everyone a huge lift with his presence.

We went out of the FA Cup at
the hands of Sunderland in the
Fifth Round and our Carling Cup run finished in
the quarter finals when a young side ran
Manchester City extremely close.

IMMENSE

being. EP
standard
new level

As the Chairman rightly notes, we said farewell to our Assistant Manager Pat Rice after 44 years' loyal service as a player and coach. Pat's contribution to Arsenal has been immense and he will be sorely missed but we wish him a happy and much deserved retirement.

Steve Bould has been promoted, from running the Under-18s, to become Arsène's assistant and he has been joined as a first team coach by Neil Banfield. They are both already adding a lot to the first team setup.

Arsenal Ladies

Arsenal Ladies have enjoyed yet another stand-out year. They reached the semi-finals stage of the UEFA Women's Champions League for a second season running and a strong start to the new Women's Super League campaign leaves them well placed to defend their domestic crown in 2012. They also stand a chance of claiming the Continental Cup for a second consecutive year, with a place in October's final already secured.

Many of the team have also excelled on the international stage this year. We were exceptionally proud to see Rachel Yankey equal the record for all-time England appearances back in June and were delighted to see six Arsenal Ladies players help Team GB to the quarter finals of the Olympic Football Tournament. For club and country, the team have once again been fantastic ambassadors for Arsenal.

Youth development

Youth development is the lifeblood of the Club and we have welcomed Terry Burton to the Club to work as our Reserve Team and Head Development Coach. He will be working closely with Liam Brady as the Premier League's new Elite Player Performance Plan comes into

being. EPPP is aimed at raising player development standards across English football and will provide a new level of competition for players at the Under-21 level. The NextGen competition, which brings together youth teams from some of the top clubs in Europe, is another interesting development which will also provide an excellent test of our younger players' abilities this season.

Business update

66PAT'S

CONTRIBUTION

TO ARSENAL

HAS BEEN

The financial results for the year, which are covered in more detail in the Financial Review section, are solid. I always reinforce the point that our goal is to increase revenue for reinvestment in the team and the Club and in this regard we continue to be in excellent shape financially.

Our business plan anticipates significant growth in the Commercial areas of our operation **>**



and we are making good progress against the targets that have been set.

Commercial Partnerships

We continue to be successful in attracting top brands to sign on as Commercial partners, largely because the proposition we offer is strong. Brands are primarily attracted by our heritage, our global reach and our values. Our proposition has been appreciably enhanced by our tour strategy, which helps to engage and grow our already significant fanbase around the world.

To find the right brands to associate with we work closely with companies to understand their businesses, demonstrating how a tailored partnership with Arsenal can help in achieving their strategic priorities. Through this approach, we have recently **66**THE brought on board two new **PROPOSITION** regional partners in Bharti Airtel WE OFFER TO (one of the world's leading mobile operators), and Malta Guinness (a **BRANDS IS** brand of the Diageo group). We

partnerships with both Nike and Emirates, separate to our existing deals with those two brands.

have also signed tour

In addition to our work attracting new partners to Arsenal, we continue to work successfully with our existing partners in supporting their priorities. Some highlights from this year include:

- ◆Nike: A far-reaching 125th anniversary campaign including the production of a bespoke playing kit and crest for the season, an exhibition in the Saatchi Gallery, a documentary by Ridley Scott films and a social media campaign generating fan content from 179 countries.
- ◆Citroen: Working with the English National Ballet to launch Citroen's new DS5 car, an advert seen over a million times on YouTube.
- ◆Carlsberg: Launching the Carlsberg Lounge at the Emirates Stadium and hosting the final of the

nationwide Carlsberg Pub Cup at the Emirates.

◆Indesit: An integral part of a pan-European 'Football Talent' campaign to find high quality players, allowing them to compete in a final competition at the Emirates.

Looking forward to the next financial year, our key Commercial priorities are to continue to grow our regional and official partner areas and to significantly progress conversations on our shirt and kit partnerships. These major partnerships are up for renewal at the end of season 2013/14 and are an area where we plan to deliver a significant uplift in revenue.

Growing global support

A key part of our strategy to develop increased revenues centres on our ability to build our name around the world and to reach and connect with more and more fans. In the past two summers, the tours to Asia, where we have a huge following, have helped significantly in this regard.

For example, we now have 600,000 regular Arsenal supporting visitors to our Chinese website and a growing number of supporters' groups.

We already have more than 11 million Facebook followers and up to seven million unique monthly visitors to www.Arsenal.com, from all around the globe. This clearly demonstrates the depth of our following and is something we will continue to build.

Retail ambitions

our online offering, Arsenal Direct, by investing in technology that makes it easier to use and we have dramatically improved our own-brand looking to sharpen our focus on the



Development of our retail business has been another area of significant activity during the past year. We have transformed clothing range. Going forward we will be

STRONG 99





international opportunities available to us, many of which will be driven by our expanding online offering.

Concerts

The success of the three Coldplay concerts at the Emirates Stadium in early June put us on the map as a concert venue. These sell-out shows attracted almost 180,000 music fans and the way the Club managed the events has led to further interest from concert promoters for future events. Indeed we already have a booking for the American rock group Green Day to play at Emirates Stadium on June 1 next year. This is exciting news and gives us a strong and hopefully regular source the Club of additional income from our stadium.

Community activities

Our contributions to local communities here in the UK and further afield are an important part of our role as a football club.

The Arsenal name allows us to open doors for people, and young people in particular, to find help and opportunities which may have otherwise passed them by.

BLEND OF
YOUTH AND
EXPERIENCE**

greater cor
a good blead already show the state of the UK and the

As part of the Club's 125th anniversary, we launched The Arsenal Foundation to help us engage and assist more young people than ever before. The Arsenal Foundation is a fundraising and grant-making organisation. It will help grow the reach and effect of the charitable and community programmes which the Club supports.

In addition, we have enjoyed a successful first year with our first global charity partner, Save the Children.

Prospects

Our supporters continue to show fantastic commitment to the Club. Once again we have started the new season with general admission and Club Tier season tickets fully subscribed. Bearing in mind the current economic climate that is testimony to our fans' loyalty and we are delighted to have this continued depth of following.

Even though the market is more challenging than it has been for many years, due to the financial difficulties being experienced around the world, I am confident about the momentum we are building on our Commercial agenda.

The Premier League has announced strong growth in the value of its domestic TV rights from the start of next season. This will provide clubs with a significant boost to their revenues. At Arsenal we will look to ensure that these additional funds are spent responsibly to move the Club forward and we hope that this is an

approach which will be adopted by others.

On the pitch we have come into the season with a strong and talented squad. We have made some exciting additions and some of our younger players who broke through last season will build on that experience and make an even

greater contribution this time round. We have a good blend of youth and experience and have already shown a defensive resilience which should stand us in good stead as the campaign progresses.

We look forward to the rest of the season with excitement and optimism and will continue to work hard to take the Club forward and to make everyone proud to be part of the Arsenal family.



A GOOD

I E Gazidis Chief Executive Officer







he Group has recorded an increased profit before tax for the year of £36.6 million (2011 - £14.8 million). Player trading in the summer 2011 transfer window and investment in the player wage bill has significantly influenced this result. The 2011/12 year is the first to be included in the break even monitoring arrangements which form the backbone of UEFA's Financial Fair Play regulations. The result achieved is a robust demonstration of Arsenal's compliance with the new regulatory regime.

	2012	2011
	£m	£m
Group turnover	243.0	255.7
Operating profit before depreciation	34.5	55.3
and player trading		
Player trading	26.1	(14.6)
Depreciation	(11.4)	(12.5)
Joint venture	0.9	0.8
Net finance charges	(13.5)	(14.2)
Profit before tax	36.6	14.8

As expected, with Highbury Square almost entirely sold, there was a much reduced level of sales activity in our property business during the year, with a turnover of £7.7 million as compared to £30.3 million for the prior year. On the other hand revenues in our football business grew to £235.3 million from £225.4 million. This represents a strong performance in the prevailing difficult economic climate and, with our commercial activities delivering more than half of this turnover growth, we are beginning to show a clear positive return against recent years' and ongoing investment in the Group's commercial capabilities.

In addition to the above, operating profit has been impacted by higher overall staff costs of £143.4 million (2011 - £124.4 million). In the main, this reflects a further step up in our investment in the player wage bill but there has also been an increase in the wage costs of our football training and support staff together with the need for an increased provision against our share of the liabilities in the Football League Pension Scheme.

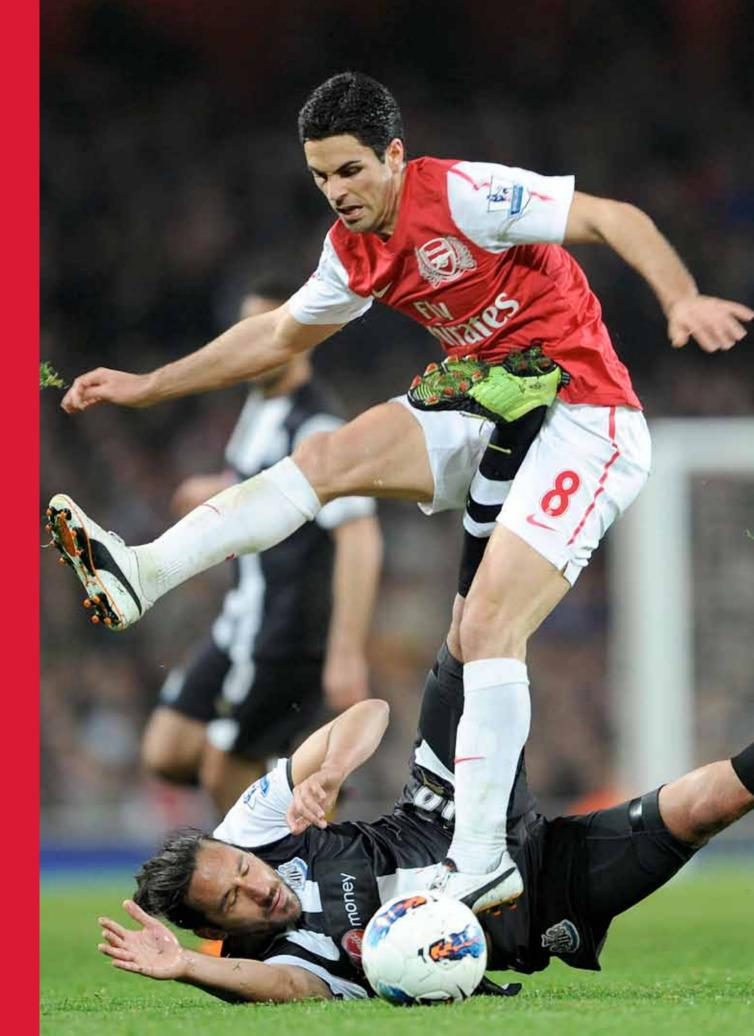
Player trading consists of the profit from the sale of player registrations, the amortisation charge, including any impairment, on the cost of player registrations and fees charged for player loans. The profit on sale for the year amounted to £65.5 million (2011 - £6.3 million) with the major contributions to this figure coming from the transfers out of Cesc Fabregas, Samir Nasri and Gael Clichy. During the period we invested £78.3 million in the acquisition of new players and, to a lesser extent, the extension of contract terms for certain existing players. The cost of this investment is being charged against profit over the life of the underlying player contracts and, as a consequence, the amortisation charge for the year was increased to £36.8 million (2011 - £21.7 million). In addition to the regular amortisation, an impairment charge of £5.5 million (2011 - £Nil) has been booked against the carrying value of certain player registrations. The charge relates to the registrations of players who are deemed to be excluded from the Arsenal squad.

Net finance charges have been reduced to £13.5 million (2011 - £14.2 million). This reflects the scheduled repayment of stadium finance bonds, leading to a lower interest payable charge, and also an improved return earned on our cash balances. At the balance sheet date, the Group's cash and bank balances amounted to £153.6 million (2011 - £160.2 million) and the Group's overall net debt was £98.9 million (2011 - £97.8 million).

Football Segment

	2012	2011
	£m	£m
Turnover	235.3	225.4
Operating profit before depreciation,	32.3	45.8
player trading and exceptional items		
Player trading	26.1	(14.6)
Profit before tax	34.1	2.2

Ticket prices for the 2011/12 season rose in line with inflation. There were 29 home fixtures (19 Barclays Premier League, five UEFA Champions League, two E.on FA Cup and three Carling Cup). This was





one more home fixture than in the prior year and the mix of games was also more favourable, with an extra game played in the Champions League, however, there was no repeat of the run to the 2011 Carling Cup final. As a result, matchday revenue was overall slightly higher at £95.2 million (2011 - £93.1 million). Excluding the Carling Cup fixture against Shrewsbury (46,539) the average ticket sales per game was 59,772 (2011 – 59,849).

Broadcasting revenues were little changed overall at £84.7 million (2011 - £85.2 million) with an additional Champions League round balanced by a worse $f:\in$ exchange rate on converting these UEFA revenues and lower TV receipts from the domestic cup campaigns.

Growing the Group's commercial revenues is a key business target and I am pleased to report that combined retail and commercial revenues were increased to £52.5 million (2011 - £46.3 million). The main driver for this 13% growth has come from commercial partnerships with the successful addition of new categories, for example Indesit, and the renewal of a number of existing categories, such as Citroën, on improved terms. The summer tour to Malaysia and China made a significant contribution in supporting our international strategy for growing partnership revenues. Our rebranded online store, Arsenal Direct, led the way in terms of growth in retail sales and royalties from product licensing was also improved.

In terms of costs, the main change has already been referred to above, namely the increase in wage costs to £143.4 million (2011 - £124.4 million). The wage bill represented 60.9% of our football revenues (2011 – 55.2%). Included in the wage cost is a one-off charge of £2.2 million to top up the Group's provision against its share of the deficit in the now closed final salary section of the Football League pension scheme, following the latest triennial valuation of the scheme.

Although further headcount was added to support and drive the Club's commercial business objectives, the increased total wage cost was very largely attributable to the player wage bill and, to a lesser extent, wage costs for the training and support staff around the first team squad. The investment in player wages, which represents not just a significant current cost but also a high level of committed future cost, continues to be underwritten by the Group's accumulated property profits and cash reserves.

Other operating costs, which include all the direct and indirect costs and overheads associated with the Club's football operations and revenues, rose to £56.7 million (2011 -£54.5 million). The main change being an increase in football operations costs from £10.7 million to £12.5 million; there were a number of underlying reasons including increased spend on player insurance premiums, medical expenses, costs of team travel in Europe, scouting and analysis costs.

Property Segment

	2012	2011
	£m	£m
Turnover	7.7	30.3
Operating profit before exceptional items	2.2	4.7
Reversal of impairment provision	-	7.9
Profit before tax	2.5	12.6

Turnover from property was derived from the final stages of the sale of flats in the Highbury Square development. Sales progress has been slow but steady as we have sought to optimise sales values achieved. 12 flats were sold during the period, bringing the cumulative sales up to 651 of 655 market housing apartments within the development. Since the year end we have completed the sale of another three units and the remaining flat will be retained by the Group.

The construction and refurbishment works on a small number of properties owned by the Group in the roads immediately adjacent to Highbury Square continued throughout the year and the first block of eight flats was released for sale at Easter with all units reserved within a very short time. So far five of these sales have progressed to completion since the year end. This





project will also deliver ten houses for sale once building works have completed in the early autumn.

The major construction works at Queensland Road being undertaken by Newlon Housing Trust continue to progress. Newlon will shortly be joined on site by Barratt who will be developing the area to the north-east and adjacent to the stadium podium to provide three towers of market residential accommodation. The Group completed the sale of this plot to Barratt at the end of June and accordingly the revenues and costs associated with this contract will be recognised in the Group's profit and loss account for the 2012/13 financial year; the proceeds of £26 million are receivable in instalments over a two-year period.

We continue to work with Islington Council's planning department to determine the optimum development schemes for our two remaining property sites on Hornsey Road and Holloway Road.

Profit after Tax

The tax charge for the year was £7.0 million (2011 - £2.1 million). The effective rate of taxation of 19.1% benefits from the revaluation of the Group's deferred tax liabilities to the 24% rate of corporation tax effective from April 2012.

The retained profit for the year was £29.6 million (2011 - £12.6 million).

Capital Investment

Expenditure of £7.3 million on fixed assets included enhancements to Club Level and further Arsenalisation projects at the stadium, completion of the new medical block and new pitches at the London Colney training ground and the first phase of a major project to provide the Club with a first class Customer Relationship Management system.

Looking ahead, the Club is in the process of agreeing the necessary planning consents for a major development of its youth development training facility at Hale End.

Risks and Uncertainties

There are a number of potential risks and

uncertainties which could have a material impact on the Group's long-term performance. The Board meets regularly during the year, either by telephone or on a face to face basis, and monitors these risks on a continual basis. In addition, the management of day to day operational risk is delegated to the Group Executive (the senior management team including both the executive directors).

The key business risks and uncertainties affecting the Group are considered to relate to:

- ◆the performance and popularity of the first team;
- the recruitment and retention of key employees;
- the rules and regulations of the applicable football governing bodies;
- the negotiation and pricing of broadcasting contracts; and
- the renewal of key commercial agreements on similar or improved terms.

The Group's income is affected by the performance and popularity of the first team and significant sources of revenue are derived from strong performances in the Premier League, FA Cup and UEFA Champions League (or the Europa League). The Group seeks to maintain playing success by continually investing in the development of its playing squad and it enters into employment contracts with each of its key personnel with a view to securing their services for the term of the contract. However, the Group operates in a highly competitive market in both domestic and European competition and retention of personnel cannot be guaranteed. In addition, the activities of the Group's main competitors can determine trends in the market rates for transfers and wages that the Group may be required to follow in order to maintain the strength of its first team squad.

The Club is regulated by the rules of the FA, Premier League, UEFA and FIFA. Any change to FA, Premier League, UEFA and FIFA regulations in future could have an impact on the Group as the regulations cover areas such as: the format of competitions, financial fair play, the division of broadcasting income, the eligibility of players and the operation of the transfer market. The Group

monitors its compliance with all applicable rules and regulations on a continuous basis and also monitors and considers the impact of any potential changes.

Broadcasting and certain other revenues are derived from contracts which are currently centrally negotiated by the Premier League and, in respect of European competition, by UEFA; the Group does not have any direct influence, alone, on the outcome of the relevant contract negotiations. The Premier League currently sells its TV rights on a three-year contract basis and 2012/13 is the final year of the current contract. The next UK Premier League TV contract has already been secured through to season 2015/16 and will show an increase in value in the order of 70%.

The Group derives a significant amount of revenue from sponsorship and other commercial relationships. The underlying commercial agreements have finite terms and, whilst the Group fully expects that the global appeal of its brand will allow its commercial revenues to grow strongly in the short to medium term, the renewal of existing contracts and / or acquisition of new partnerships cannot be guaranteed. Currently the Group's most important commercial contracts are its naming rights and shirt sponsorship contracts with Emirates Airline, which expire in 2021 and 2014 respectively, and its kit sponsorship contract with Nike which expires in 2014.

Financial Risk Management

The Group's operations are exposed to a variety of financial risks that include credit risk, currency risk and the risks associated with liquidity and interest rates.

The Group enters into a number of transactions, relating mainly to its participation in European competition and player transfers, which create exposure to movements in foreign exchange. The Group monitors this foreign exchange exposure on a continuous basis and will usually hedge any significant exposure in its currency receivables and payables.

The Group's policy is to eliminate, as far as possible, all of the interest rate risk which attaches

to its outstanding debt finance balances. Where debt balances are subject to floating rates of interest the Group will usually enter into interest rate swaps which serve to fix the rate of interest.

The financing arrangements for the Group's football and property business segments operate independently of each other. In addition, certain minimum bank deposits are required to be maintained as part of the security for the Group's debt finance balances. The Group monitors its compliance with the applicable terms of its debt finance arrangements on a continuous basis and regularly reviews its forecast cash flow to ensure that both its business segments hold an appropriate level of bank funds at all times.

Where income from material contracts, such as player transfers, is receivable on an instalment basis then the Group will usually seek to obtain an appropriate bank or similar guarantee.

Financial Regulation

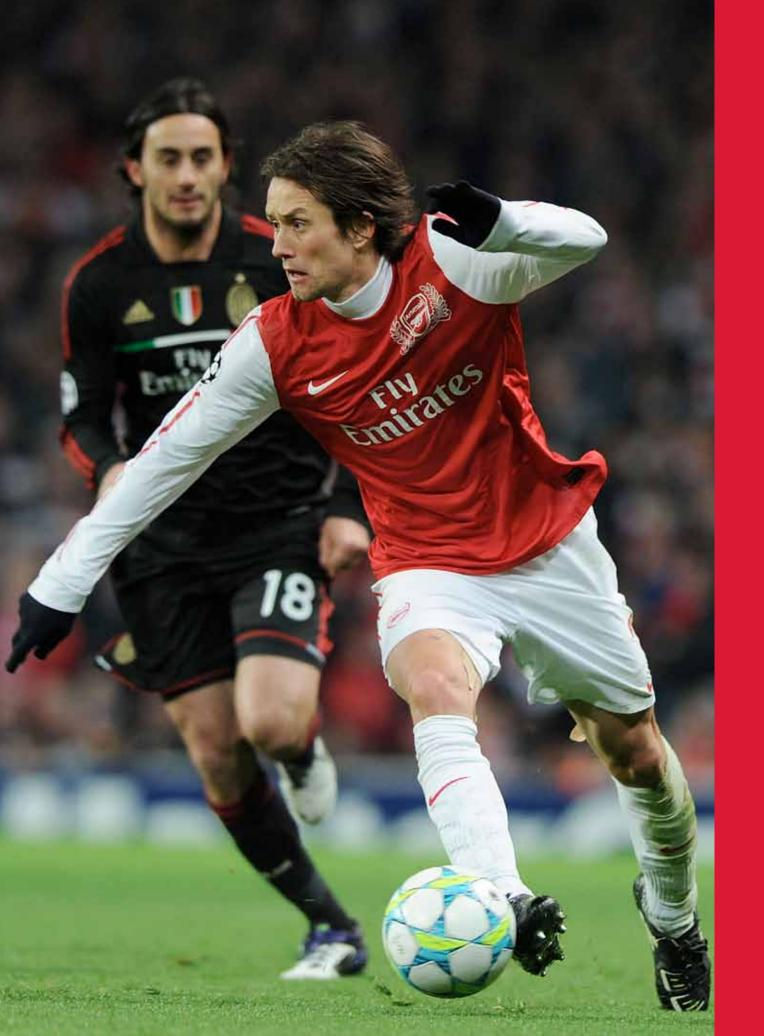
As we move into the early stages of UEFA's Financial Fair Play regime the topic of increased regulation in football is clearly high on the agenda. The Premier League is considering a review of its own regulatory regime and some enhancement of existing rules seems likely.

On the assumption that any new rules will be supportive of clubs who operate on a financially responsible and sustainable basis, it seems unlikely that there would be any adverse impact on Arsenal. The Club's strong financial position means we are very well placed to comply with UEFA's requirements and to pass any new tests that may be required in future; more importantly we have the sound financial platform which is vital to securing the on-field success of any football club for both the short and the long term.

Stuart Wisely

Chief Financial Officer





n eventful 2011/12 season for the first team ended with a third place finish and qualification for the Champions League for the 15th season in succession.

A tough start to the campaign saw August pass without a Premier League win. An 8-2 defeat to Manchester United at Old Trafford proved to be the season's lowest point. However, a strong autumn saw the Gunners' home form, in particular, push them up the table. Five consecutive league wins at Emirates Stadium between September and November were complemented by some good away results, notably a 5-3 win at Chelsea.

The specially-designated matchday to mark the Club's 125th anniversary was celebrated with a 1-0

66THE FA CUP

SAW THIERRY

HENRY SCORE

A MEMORABLE

WINNER**

home win over Everton but the season really took off in February. A 7-1 win over Blackburn Rovers was followed, three weeks later, by a stunning 5-2 defeat of rivals Tottenham Hotspur which came after Arsenal fought back from 2-0 down. This was followed by wins against Liverpool, Newcastle,

Everton, Aston Villa, Manchester City and Wolves, as Arsenal demonstrated the capacity to win games in exhilarating, and sometimes heart-stopping, style. A wobble over the season's final few games ensured that a win at West Bromwich Albion was needed to confirm Champions League qualification and this duly arrived, by a 3-2 margin.

Last season's Champions League campaign began with a fine win over a tough Udinese side in the play-off round. Arsenal then successfully navigated a group containing Borussia Dortmund, Olympiacos and Olympique Marseille, earning a tie against AC Milan in the round of 16. A 4-0 first-leg defeat proved too much to surmount, despite a 3-0 second-leg win in a thrilling match at Emirates Stadium.

The FA Cup saw Thierry Henry, on his return, score a memorable winner against Leeds United.

This was followed by a dramatic comeback win over Aston Villa, but Sunderland ended Arsenal's interest in the fifth round.

Finally, another set of fantastic crowds at Emirates Stadium saw Carling Cup wins over Shrewsbury Town and Bolton Wanderers before a young side was narrowly beaten 1-0 by Manchester City.

In his final season working with the Reserves, now the Under-21s, Neil Banfield led the side to third place in the Premier Reserve League South.

A very young team, its average age decreasing as more promising Gunners went out on loan, was occasionally supplemented by first-team players recovering from injury such as Abou Diaby, Andrey Arshavin, Johan Djourou, Andre Santos and Carl

Jenkinson. A total of 55 players turned out for the Reserves during the season but the side consistently played attractive football, in the Arsenal mould, and 36 goals were spread around the team. Striker Sanchez Watt led the way with seven from ten early season games with midfielder

Chuks Aneke following him with six. There were consistent showings from players such as Martin Angha, the only team member to appear in all 22 league games, Kyle Ebecilio and Daniel Boateng, while Nico Yennaris was rewarded for his performances with first-team appearances in the Carling Cup, FA Cup and Premier League.

Noteworthy results included a 2-1 win over Manchester United, a late-season 1-0 win at Newcastle and a 5-0 victory over Norwich.

Working with the Under-18s for the last time before moving up to assist Arsène Wenger, Steve Bould took the young Gunners to a third-place finish in Academy Premier League Group A.

Playing plenty of exciting football, a highly promising generation of players progressed well during the campaign. Pacy winger Anthony Jeffrey won plenty of plaudits with six goals, a figure matched by dynamic midfielder Josh Rees. Jordan



Wynter proved a consistent performer in midfield and Elton Monteiro was among those to impress at the back. Towards the end of the season, some of this season's first-year scholars, including Jack Jebb and Chuba Akpom, were also able to make their mark. A number of Academy players stepped up to feature for the Reserves over the course of the season and, in particular, Hector Bellerin, Serge Gnabry, Jon Toral and Kristoffer Olsson made impressive early strides at that level.

If the league campaign provided various highlights, 6-3 and 5-0 wins over Portsmouth being particularly memorable, along with a 3-0 win at Fulham, last season's FA Youth Cup endeavours proved short-lived, losing 1-0 to Derby County in the opening game.

Football continued to be a year-round job for Arsenal Ladies in 2011/12. European and domestic challenges being supplemented by Olympic commitments before the Women's Super League ('WSL') season resumed in August with the team looking to defend last season's title.

The Champions League was the focus during the early part of the campaign, Laura Harvey's side overcoming Bobruichanka and Rayo Vallecano to guarantee a place in the last eight. Returning in February ahead of their second WSL season, the squad was buoyed by the returns of ex-players Alex Scott, Kelly Smith and Gemma Davison, all of whom re-signed for the Gunners after playing in the USA.

When competitive action restarted in March, a superb win over Gothenburg took the Ladies into the last four of the Champions League for the second consecutive season. Unfortunately they fell at that hurdle, losing 4-1 on aggregate to Frankfurt. That disappointment was compounded by another semi-final defeat, 2-0 to Chelsea, in the FA Women's Cup.

When the WSL took a break ahead of the Olympics, Arsenal Ladies found themselves seven points clear of the chasing pack, a gap that was still a healthy five points after the competition's resumption at the end of August.

Arsenal Ladies were also tremendously proud of their contribution in the 2012 Olympics. Alex Scott, Steph Houghton, Kim Little, Ellen White, Kelly Smith and Rachel Yankey all featured for Team GB as they reached the quarter-finals. Left-back Houghton scored three times during the group stage, including the winner against Brazil at Wembley.











n Arsenal's 125th anniversary year, we launched The Arsenal Foundation. The Foundation is a proactive fundraising and grant-making organisation with the aim of growing Arsenal's work in transforming young people's lives lives through a wide variety of community and charity projects.

There are countless examples of Arsenal's good work over its 125-year history and the values that led Arsenal to support Homes for Working Boys in Woolwich, the Club's original home in south London, stand as true today as they did back then.

The Arsenal Foundation will be working hard to raise funds and increase the profile of a powerful combination of Arsenal in the Community projects, charity partner initiatives — including those of Arsenal's global charity partner, Save the Children — and other inspiring causes.

The Foundation's trustees include Chief Executive Ivan Gazidis and Arsenal Director Ken Friar with Arsène Wenger as the Foundation's first Ambassador.

This year the Club raised nearly £500,000 for our charity partner Save the Children to support local and global projects. The match against





Fulham in November was dedicated to raising money for the charity. Many of our players and staff donated a day's wages and supporters got involved in a host of fundraising initiatives which took place in and around Emirates Stadium on matchday. This included Carl Jenkinson and Jack Wilshere bucket shaking outside the ground and the sale of limited edition co-branded sportsbands.

In March 2012, our fundraising activities went global when supporters from 20 countries got involved in the 'Be a Gunner. Be a Runner' event, raising more than £50,000. Around 750 runners took part at the Emirates Stadium, while supporters as far afield as Australia, India, Poland and Nigeria staged similar events.

The Club's commitment to community activities runs deep and a great number of Arsenal staff have supported the cause through their participation in a range of fundraising activities. This included the annual pub quiz, hosted by TV favourite and Arsenal fan Dermot O'Leary, as well as individuals taking part in marathons, 10k runs, the three peaks challenge and a charity cycle ride through London. Disabled Arsenal supporter Paul Smith propelled himself 200 miles in his wheelchair and raised nearly £30,000 for the cause.



The Annual Arsenal Ball was the grand finale in the fundraising calendar which saw chart-toppers Rizzle Kicks headlining at an event attended by the manager and first team. Over £200,000 was raised and will be distributed by The Arsenal Foundation to ensure that an even greater number of young people can develop their potential.

These fundraising events have helped support local and international projects co-ordinated by Save the Children. In the UK, two local schools in Islington are enjoying the benefits of The Foundation's partnership with Save the Children, through the delivery of a programme called Families and Schools Together (FAST). FAST enables parents to develop the skills and confidence they need to better support and take a more active role in their children's education.

As part of Arsenal's Asia Tour 2012, Ivan Gazidis, Abou Diaby and Johan Djourou visited a project the Club has initiated in Beijing, which will develop over the next three years. With The Arsenal Foundation's support, Save the Children will improve the quality of education for at least 15,000 children aged six to 15 attending some of Beijing's most under-resourced and

disadvantaged schools. Arsenal and Save the Children will partner to train teachers in these disadvantaged schools so that they have the skills they need to plan and deliver improved and child-friendly lessons for their students, helping them to access, engage in and reap the benefits of a life changing education.

Two football pitches, where Arsenal in the Community will deliver coaching sessions, have been upgraded thanks to donations from The Arsenal Foundation. These coaching opportunities often provide a simple route to engage young people which can subsequently develop into further opportunities for young people including accredited qualifications and life skills.

With the help of The Arsenal Foundation, the Club will ensure that its long record of helping young people become the best they can be, continues to go from strength to strength, reaching increasing numbers of young people across the globe.

Anyone wishing to make a donation to The Arsenal Foundation can do so through this website http://www.justgiving.com/TheArsenalFoundation.









The directors present their annual report and the audited financial statements for the year ended 31 May 2012.

Principal activities

The principal activity of the Group is that of a professional football club and the related commercial activities.

The Group is also engaged in a number of property developments associated with its relocation to Emirates Stadium.

Profits and dividends

The results for the year are set out on page 37 and are considered, together with a review of the Group's business performance for the year and its future prospects, in the Financial Review section of the Annual Report.

The directors do not recommend the payment of a dividend for the year (2011 - £Nil).

Going concern

The Group's business activities together with the factors likely to affect its future development and performance are summarised in the Chairman's Report, the Chief Executive's Report and the Financial Review. The Financial Review describes the financial position of the Group and its cash flows and liquidity position.

The Group's bank facilities are not currently due for renewal, however, the Group has held a discussion with its bankers about these facilities and no matters have been drawn to its attention to suggest that renewal may not be forthcoming on acceptable terms. The Group's forecasts and projections, taking account of reasonably possible changes in trading performance, show that the Group should be able to operate within the level of its current financial resources and bank facilities.

The directors have a reasonable expectation that the Group has adequate resources to continue in operational existence for the foreseeable future and the financial statements continue to be prepared on the going concern basis.

Directors

The directors of the company, all of whom served throughout the year are set out below:

◆P.D. Hill-Wood ◆K.J. Friar OBE ◆I. Gazidis ◆Lord Harris of Peckham ◆E.S. Kroenke ◆Sir Chips Keswick

Directors Indemnities

The Group has made qualifying third party indemnity provisions for the benefit of its directors, which were made during the year and remain in force at the date of this report.

Political and charitable contributions

During the year the Group made donations for charitable purposes amounting to £70,259 (2011 - £101,834).■

Creditor payment policy

The Group's policy is to pay all creditors in accordance with contractual and other legal obligations. Advantage is taken of available discounts for prompt payment whenever possible. The rate, expressed in days, between the amounts invoiced to the Group by its suppliers in the year and the amount owing to trade and other creditors at the year end was 58 days (2011 - 57 days).



Employees

Within the bounds of commercial confidentiality, the Group endeavours to keep staff at all levels informed of matters that affect the progress of the Group and are of interest to them as employees. The Group operates an equal opportunities policy. The aim of this policy is to ensure that there should be equal opportunity for all and this applies to external recruitment, internal appointments, terms of employment, conditions of service and opportunity for training and promotion regardless of gender, ethnic origin or disability. Disabled persons are given full and fair consideration for all types of vacancy in as much as

the opportunities available are constrained by the practical limitations of the disability. Should, for whatever reason, an employee of the Group become disabled whilst in employment, every step, where appropriate will be taken to assist with rehabilitation and suitable retraining. The Group maintains its own health, safety and environmental policies covering all aspects of its operations. Regular meetings and inspections take place to ensure all legal requirements are adhered to and that the Group is responsive to the needs of its employees and the environment.

Directors' responsibilities statement

The directors are responsible for preparing the Annual Report and the financial statements in accordance with applicable law and regulations. Company law requires the directors to prepare financial statements for each financial year. Under that law the directors have elected to prepare the financial statements in accordance with United Kingdom Generally Accepted Accounting Practice (United Kingdom Accounting Standards and applicable law). Under company law the directors must not approve the financial statements unless they are satisfied that they give a true and fair view of the state of affairs of the company and the Group and of the profit or loss of the Group for that period. In preparing these financial statements, the directors are required to:

- select suitable accounting policies and then apply them consistently;
- make judgements and accounting estimates that are reasonable and prudent;
- state whether applicable UK Accounting Standards have been followed, subject to any material departures disclosed
 and explained in the financial statements; and
- prepare the financial statements on the going concern basis unless it is inappropriate to presume that the company will continue in business.

The directors are responsible for keeping adequate accounting records that are sufficient to show and explain the company and the Group's transactions and disclose with reasonable accuracy at any time the financial position of the company and the Group and enable them to ensure that the financial statements comply with the Companies Act 2006. They are also responsible for safeguarding the assets of the company and the Group and hence for taking reasonable steps for the prevention and detection of fraud and other irregularities.

Disclosure of information to auditor

In the case of each of the persons who are directors of the Company at the date when this report was approved:

- ◆ So far as each of the directors is aware, there is no relevant audit information (as defined in the Companies Act 2006) of which the company's auditor is unaware; and
- ◆ Each of the directors has taken all the steps that he ought to have taken as a director to make himself aware of any relevant audit information (as defined) and to establish that the Company's auditor is aware of that information. ■

This confirmation is given and should be interpreted in accordance with the provisions of s418 of the Companies Act 2006. Deloitte LLP have expressed their willingness to continue in office as auditor and a resolution to reappoint them will be proposed at the forthcoming Annual General Meeting.

Approved by the Board of Directors and signed on behalf of the Board

D Miles

Company Secretary

27 September 2012

Registered office: Highbury House, 75 Drayton Park, London, N5 1BU



The directors acknowledge the importance of the 2010 UK Corporate Governance Code and endeavour to comply with its requirements so far as the directors consider is appropriate to a Group of the size and nature of Arsenal Holdings plc.

Directors

The Board currently consists of two executive directors and four non-executive directors. The Board meets on a regular basis to review the performance of the Group and to determine long-term objectives and strategies and is supplied with management accounts and other relevant information.

Each of the directors is subject to re-election at least every three years.■

Internal control

The Board is responsible for ensuring that the Group maintains a system of internal controls, including suitable monitoring procedures, and for reviewing its effectiveness. Such a system is designed to manage rather than eliminate the risk of failure to achieve business objectives, and can only provide reasonable and not absolute assurance against material misstatements or loss.

The Board continuously reviews the effectiveness of the Group's system of internal controls. The Board's monitoring covers all controls, including financial, operational and compliance controls and risk management. It is based principally on reviewing reports from management to consider whether significant risks are identified, evaluated, managed and controlled and whether any significant weaknesses are promptly remedied and indicate a need for more extensive monitoring.

The Audit Committee assists the Board in discharging its review responsibilities.

Audit Committee

The Audit Committee consists of two non-executive directors, Sir Chips Keswick (Chairman) and Lord Harris of Peckham.

The Committee considers matters relating to the financial accounting controls, the reporting of results and the effectiveness and cost of the audit. It meets at least twice a year with the Group's auditor.

Nominations Committee

The Nominations Committee is chaired by Lord Harris of Peckham and its other member is Sir Chips Keswick.

The Nominations Committee reviews the composition of and succession to the Board and senior management, within agreed terms of reference, and recommends to the Board appointments of executive and non-executive directors following a formal and rigorous review process. This involves an ongoing assessment of the overall balance and performance of the Board and its individual members ensuring a strong executive and independent non-executive team. The Committee in particular considers the experience and skills of individuals who may be suitable as directors. The Committee considers and takes account of existing and proposed corporate governance requirements where relevant.

Remuneration Committee

The Remuneration Report is set out on page 35.



The Remuneration Committee

The Committee consists of three non-executive directors, P.D. Hill-Wood (Chairman), Lord Harris of Peckham and Sir Chips Keswick.

Policy on remuneration of executive directors

The purpose of the Remuneration Committee is to consider all aspects of executive directors' remuneration and to determine the specific remuneration packages of each of the executive directors and, as appropriate, other senior executives, ensuring that the remuneration packages are competitive within the industry in which the Group operates and reflect both Group and personal performance during the year.

The present opinion of the Committee is that the Group's executives are best remunerated by a salary, discretionary bonus and pension contribution, the aggregate of which is intended to reflect market conditions and the performance of the Group and of the individual.

Policy on remuneration of the non-executive directors

The Board as a whole sets the remuneration of the non-executive directors.

Directors' remuneration

Sten-bood

A full analysis of the directors' remuneration is set out in note 7 to the financial statements.

P.D. Hill-Wood

Chairman of the Remuneration Committee



We have audited the financial statements of Arsenal Holdings plc for the year ended 31 May 2012 which comprise the consolidated profit and loss account, the consolidated and parent company balance sheets, the consolidated cash flow statement and the related notes 1 to 31. The financial reporting framework that has been applied in their preparation is applicable law and United Kingdom Accounting Standards (United Kingdom Generally Accepted Accounting Practice).

This report is made solely to the company's members, as a body, in accordance with Chapter 3 of Part 16 of the Companies Act 2006. Our audit work has been undertaken so that we might state to the company's members those matters we are required to state to them in an auditor's report and for no other purpose. To the fullest extent permitted by law, we do not accept or assume responsibility to anyone other than the company and the company's members as a body, for our audit work, for this report, or for the opinions we have formed.

Respective responsibilities of directors and auditor

As explained more fully in the Directors' Responsibilities Statement, the directors are responsible for the preparation of the financial statements and for being satisfied that they give a true and fair view. Our responsibility is to audit and express an opinion on the financial statements in accordance with applicable law and International Standards on Auditing (UK and Ireland). Those standards require us to comply with the Auditing Practices Board's Ethical Standards for Auditors.

Scope of the audit of the financial statements

An audit involves obtaining evidence about the amounts and disclosures in the financial statements sufficient to give reasonable assurance that the financial statements are free from material misstatement, whether caused by fraud or error. This includes an assessment of: whether the accounting policies are appropriate to the Group's and the parent company's circumstances and have been consistently applied and adequately disclosed; the reasonableness of significant accounting estimates made by the directors; and the overall presentation of the financial statements. In addition, we read all the financial and non-financial information in the annual report to identify material inconsistencies with the audited financial statements. If we become aware of any apparent material misstatements or inconsistencies we consider the implications for our report.

Opinion on financial statements

In our opinion the financial statements:

- give a true and fair view of the state of the Group's and the parent company's affairs as at 31 May 2012 and of the Group's profit for the year then ended;
- ♦ have been properly prepared in accordance with United Kingdom Generally Accepted Accounting Practice; and
- ♦ have been prepared in accordance with the requirements of the Companies Act 2006.

Opinion on other matters prescribed by the Companies Act 2006

In our opinion the information given in the Directors' Report for the financial year for which the financial statements are prepared is consistent with the financial statements.

Matters on which we are required to report by exception

We have nothing to report in respect of the following matters where the Companies Act 2006 requires us to report to you if, in our opinion:

- adequate accounting records have not been kept by the parent company, or returns adequate for our audit have not been
 received from branches not visited by us; or
- ♦ the parent company financial statements are not in agreement with the accounting records and returns; or
- ◆certain disclosures of directors' remuneration specified by law are not made; or
- we have not received all the information and explanations we require for our audit.



John Murphy (Senior Statutory Auditor)

for and on behalf of Deloitte LLP, Chartered Accountants and Statutory Auditor, London.



			2012			2011	
	Note	Operations excluding player trading £000's	Player trading £000's	Total £000's	Operations excluding player trading £000's	Player trading £000's	Total £000's
Turnover of the Group including its share of joint ventures		242,577	2,901	245,478	257,107	735	257,842
Share of turnover of joint venture		(2,465)		(2,465)	(2,150)		(2,150)
Group turnover	3	240,112	2,901	243,013	254,957	735	255,692
Operating expenses	4	(217,018)	(42,319)	(259,337)	(212,128)	(21,658)	(233,786)
Operating profit/(loss)		23,094	(39,418)	(16,324)	42,829	(20,923)	21,906
Share of joint venture operating result		952	-	952	822	-	822
Profit on disposal of player registrations			65,456	65,456		6,256	6,256
Profit on ordinary activities before finance charges		24,046	26,038	50,084	43,651	(14,667)	28,984
Net finance charges	5			(13,496)			(14,208)
Profit on ordinary activities before taxation				36,588			14,776
Taxation	8			(6,995)			(2,143)
Profit after taxation retained for the financial year				29,593		:	12,633
Earnings per share							
Basic and diluted	9			£475.64			£203.05

Player trading consists primarily of loan fees receivable, the amortisation of the costs of acquiring player registrations, any impairment charges and profit on disposal of player registrations.

All trading resulted from continuing operations.

There are no recognised gains or losses in the current or previous year other than those recorded in the consolidated profit and loss account and, accordingly, no statement of total recognised gains and losses is presented.



ALANCE SHEETS AS AT 31 MAY 2012

		Group 2012	Group 2011	Company 2012	Company 2011
	Note	£000's	£000's	£000's	£000's
Fixed assets					
Tangible fixed assets	10	427,157	431,428	-	-
Intangible fixed assets	11	85,708	55,717	-	-
Investments	12	2,326	1,648	30,059	30,059
		515,191	488,793	30,059	30,059
Current assets					
Stock - development properties	13	37,595	33,460	-	-
Stock - retail merchandise		1,681	1,114	-	-
Debtors - due within one year	14	52,332	27,435	-	2
- due after one year	14	5,201	2,214	133,001	131,259
Cash and short-term deposits	15	153,625	160,229	6,517	10,384
		250,434	224,452	139,518	141,645
Creditors: amounts falling due within one year	16	(145,159)	(131,104)	(22)	(2,528)
Net current assets		105,275	93,348	139,496	139,117
Total assets less current liabilities		620,466	582,141	169,555	169,176
Creditors: amounts falling due after more than one year	17	(268,066)	(275,912)	(14,466)	(14,117)
Provisions for liabilities and charges	19	(54,852)	(38,274)	-	-
Net assets		297,548	267,955	155,089	155,059
Capital and reserves					
Called up share capital	20	62	62	62	62
Share premium	21	29,997	29,997	29,997	29,997
Merger reserve	22	26,699	26,699	_	-
Profit and loss account	23	240,790	211,197	125,030	125,000
Shareholders' funds		297,548	267,955	155,089	155,059

These financial statements of Arsenal Holdings Plc (registered number 4250459) were approved and authorised for issue by the Board of Directors on 27 September 2012.

Signed on behalf of the Board of Directors



Poten-loved

P.D. Hill-Wood

Director

-	
哥	
표	
_	6/3
EAR	
7	
ENDE	
\leq	
\	
2012	
7	

	Note	2012 £000's	2011 £000's
Net cash inflow from operating activities	25a	27,694	53,142
Player registrations	25d	(1,785)	(1,528)
Returns on investment and servicing of finance	25d	(13,071)	(17,220)
Taxation		(4,624)	13,664
Capital expenditure	25d	(8,610)	(9,546)
Net cash (outflow)/inflow before financing		(396)	38,512
Financing	25d	(6,208)	(5,890)
Management of liquid resources		(79,633)	49,340
Change in cash in the year		(86,237)	81,962
Change in short-term deposits		79,633	(49,340)
(Decrease)/increase in cash and short-term deposits		(6,604)	32,622

Management of liquid resources represents the transfer of cash (to)/from the Group's bank accounts to short-term bank treasury deposits.



1. Principal accounting policies

(a) Basis of accounting

The financial statements have been prepared under the historical cost convention, in accordance with applicable United Kingdom Generally Accepted Accounting Practice and, as described in the Directors' Report, on the going concern basis. The particular accounting policies adopted are described below and have been consistently applied throughout the year and preceding year.

(b) Basis of preparation of Group financial statements

The Group financial statements consolidate the assets, liabilities and results of the Company and its subsidiary undertakings made up to 31 May 2012.

As permitted by Section 408 of the Companies Act 2006 the profit and loss account of the parent company is not presented as part of these financial statements. The parent company's profit for the year was £30,000 (2011 - loss of £3.0 million).

(c) Joint venture

The joint venture is an undertaking in which the Group holds an interest on a long-term basis and which is jointly controlled by the Group, which holds 50% of the voting rights, and KSE UK Inc under a contractual arrangement.

The Group's share of the results of the joint venture are included in the consolidated profit and loss account on the basis of audited financial statements. The Group's share of the results and net assets of the joint venture is included under the gross equity method and stated after adjustment to eliminate the Group's share of profits resulting from transactions between the Group and the joint venture which are included in the carrying amount of assets reported in the joint venture's balance sheet.

(d) Turnover and income recognition

Turnover represents income receivable, net of VAT, from football and related commercial activities and income from the sale of development properties completed in the year. The Group has two classes of business - the principal activity of operating a professional football club and property development - both businesses are carried out principally within the United Kingdom. Gate, match and other event day revenue is recognised over the period of the football season as games are played and events are staged. Sponsorship and similar commercial income is recognised over the duration of the respective contracts. The fixed element of broadcasting revenues is recognised over the duration of the football season whilst facility fees for live coverage or highlights are taken when earned at the point of broadcast. Merit awards are accounted for only when known at the end of the financial period. UEFA pool distributions relating to participation in the Champions League are spread over the matches played in the competition whilst distributions relating to match performance are taken when earned; these distributions are classified as broadcasting revenues. Fees receivable in respect of the loan of players are included in turnover over the period of the loan. Income from the sale of development properties is recognised on completion of the relevant sale contract. Where elements of the sale price are subject to retentions by the purchaser the retained element of the sale price is not recognised until such time as all of the conditions relating to the retention have been satisfied.



(e) Depreciation

Depreciation is calculated to reduce the carrying value of buildings, plant, equipment and motor vehicles to the anticipated residual value of the assets concerned in equal annual instalments over their estimated useful lives as follows:

Freehold buildings 2% per annum

Leasehold properties Over the period of the lease Plant and equipment 5% to 25% per annum

Freehold land is not depreciated.

(f) Debt

Debt is initially stated at the amount of the net proceeds after deduction of the costs of obtaining the finance. The carrying amount is increased by the finance cost in respect of the accounting period and reduced by payments made in the period. The carrying value of long-term debt is not discounted.

(g) Finance costs

Finance costs of debt, in the form of bonds or bank loans, (including the costs directly attributable to obtaining the debt finance) are recognised in the profit and loss account over the term of the debt at a constant rate on the carrying amount. Finance costs directly attributable to the funding of property development projects are included within stocks.

(h) Derivative financial instruments

The Group uses derivative financial instruments to reduce exposure to interest rate and foreign exchange movements. The Group does not hold derivative financial instruments for speculative purposes.

The Group's interest rate swaps are treated as hedges because the instruments relate to actual liabilities and change the nature of the interest rate by converting variable rates into fixed rates. Interest differentials under the swaps are recognised by adjusting net interest payable over the period of the contracts.

(i) Stocks

Stocks comprise retail merchandise and development property for onward sale and are stated at the lower of cost and net realisable value

Where properties which are intended to be sold have been acquired they have been included in stock as development properties. Development property comprises freehold land inclusive of the direct cost of acquisition and other directly attributable property development costs including interest costs.

(j) Grants

Grants received in respect of tangible fixed assets are credited to the profit and loss account over the expected useful economic lives of the assets to which they relate. Grants received but not yet released to the profit and loss account are included in the balance sheet as deferred income.



1. Principal accounting policies (continued)

(k) Player costs

The costs associated with acquiring players' registrations or extending their contracts, including agents' fees, are capitalised and amortised, in equal instalments, over the period of the respective players' contracts. Where a contract life is renegotiated the unamortised costs, together with the new costs relating to the contract extension, are amortised over the term of the new contract. Where the acquisition of a player registration involves a non-cash consideration, such as an exchange for another player registration, the transaction is accounted for using an estimate of the market value for the non-cash consideration. Under the conditions of certain transfer agreements or contract renegotiations, further fees will be payable in the event of the players concerned making a certain number of First Team appearances or on the occurrence of certain other specified future events. Liabilities in respect of these additional fees are accounted for, as provisions, when it becomes probable that the number of appearances will be achieved or the specified future events will occur. The additional costs are capitalised and amortised as set out above.

Profits or losses on the sale of players represent the transfer fee receivable, net of any transaction costs, less the unamortised cost of the applicable player's registration.

Remuneration of players is charged in accordance with the terms of the applicable contractual arrangements and any discretionary bonuses when there is a legal or constructive obligation.

(l) Impairment

The Group will perform an impairment review on player registrations if adverse events indicate that the amortised carrying value of its intangible assets may not be recoverable. Whilst no individual player can be separated from the income generating unit, which is represented by the playing squad and the football operations of the Group as a whole, there may be certain circumstances where a player is taken out of the income generating unit. Such circumstances might include a player being excluded from the playing squad due to sustaining a career threatening injury or where a permanent fall out with senior football management means it is highly unlikely a particular player will ever play for the club again. If such circumstances were to arise and be considered permanent, then the carrying value of the player would be assessed against the Group's best estimate of the player's fair value less any costs to sell and, if necessary, a provision would be made.

The Group's assessment of fair value will be based on:-

- ♦ in the case of a player who has suffered a career threatening injury, the value attributed by the Group's insurers; or
- ♦ in the case of a player who has fallen out with senior football management, either the agreed selling price in the event the player has been transferred since the year end or, if the player has not been sold, the Group's best estimation of disposal value taking into account recent player disposals by both the Group and other clubs.

(m) Foreign currencies

Transactions denominated in foreign currencies are translated at the exchange rate at the date of the transaction. Foreign currency assets and liabilities held at the year end are translated at year-end exchange rates or the exchange rate of a related forward exchange contract where appropriate. Exchange gains or losses are dealt with in the profit and loss account.



(n) Deferred income

Deferred income represents income from sponsorship agreements and other contractual agreements which will be credited to the profit and loss account over the period of the agreements, season ticket renewals for the 2012/13 season and advance income from executive boxes and Club Tier seats at Emirates Stadium. Deferred income also includes income from the pre-sale of residential properties at Highbury Square which will be credited to the profit and loss account on completion of the sale contracts.

(o) Leases

Rentals payable under operating leases are charged to the profit and loss account evenly over the lease period.

(p) Pensions

The Group makes contributions on behalf of employees and directors to a number of independently controlled defined contribution and money purchase schemes including The Football League Pension and Life Assurance Scheme.

Contributions are charged to the profit and loss account over the period to which they relate.

In addition the Group is making contributions in respect of its share of the deficit of the defined benefit section of The Football League Pension and Life Assurance Scheme (the "Scheme"). A provision has been established for the Group's share of the deficit which exists in this section of the Scheme and this additional contribution is being charged to the profit and loss account over the remaining service life of those Arsenal employees who are members of the Scheme. The amount attributable to employees who have already retired or who have left the Group has been charged to the profit and loss account.

Under the provisions of FRS 17 - Retirement Benefits - the Scheme would be treated as a defined benefit multi-employer scheme. The Scheme's actuary has advised that the participating employers' share of the underlying assets and liabilities cannot be identified on a reasonable and consistent basis and accordingly no disclosures are made under the provisions of FRS 17.

The assets of all schemes are held in funds independent from the Group.

(q) Taxation

Current tax, including UK corporation tax is provided at amounts expected to be paid (or recovered) using the tax rates and laws that have been enacted or substantively enacted by the balance sheet date.

Deferred tax is recognised in respect of all timing differences that have originated but not reversed at the balance sheet date where transactions or events that result in an obligation to pay more tax in the future or a right to pay less tax in the future have occurred at the balance sheet date. Timing differences are differences between the Group's taxable profits and its results as stated in the financial statements that arise from the inclusion of gains and losses in tax assessments in periods different from those in which they are recognised in the financial statements.

Deferred tax is measured at the average tax rates that are expected to apply in the periods in which the timing differences are expected to reverse, based on tax rates and laws that have been enacted or substantively enacted by the balance sheet date. Deferred tax is measured on a non-discounted basis.

A deferred tax asset is recognised only when, on the basis of available evidence, it can be regarded as more likely than not that the reversal of underlying timing differences will result in a reduction in future tax payments.



2. Segmental analysis

Class of business:	Football		Property of	Property development		Group	
	2012 £000's	2011 £000's	2012 £000's	2011 £000's	2012 £000's	2011 £000's	
Turnover	235,329	225,410	7,684	30,282	243,013	255,692	
Segment operating (loss)/profit	(18,526)	9,328	2,202	12,578	(16,324)	21,906	
Share of operating profit of joint venture	952	822	-	-	952	822	
Profit on disposal of player registrations	65,456	6,256	-	-	65,456	6,256	
Net finance charges	(13,793)	(14,194)	297	(14)	(13,496)	(14,208)	
Profit on ordinary activities before taxation	34,089	2,212	2,499	12,564	36,588	14,776	
Segment net assets	265,280	237,053	32,268	30,902	297,548	267,955	

Operating profit from football before depreciation, player trading and exceptional items amounted to £32.3 million (2011 - £45.8 million); being segment operating loss (as above) of £18.5 million, adding back depreciation of £11.4 million and operating loss from player trading of £39.4 million.

3. Turnover

Turnover, all of which originates in the UK, comprises the following:	2012 £000's	2011 £000's
Gate and other match day revenues	95,212	93,108
Broadcasting	84,701	85,244
Retail and licensing	18,303	17,702
Commercial	34,212	28,621
Property development	7,684	30,282
Player trading	2,901	735
	243,013	255,692

Turnover from product licensing was previously reported within the commercial revenue line. The comparative figures have been adjusted by £4.45 million to reflect the inclusion of licensing turnover under the heading of retail and licensing.



4. Operating expenses

Operating expenses comprise:	2012 £000's	2011 £000's
Amortisation of player registrations	36,802	21,658
Impairment of player registrations	5,517	-
Depreciation (less amortisation of grants)	11,391	12,498
Total depreciation and amortisation	53,710	34,156
Staff costs (see note 6)	143,448	124,401
Cost of property sales	5,463	25,484
Other operating charges	56,716	54,528
Exceptional items		(4,783)
Total operating expenses	259,337	233,786
Exceptional items comprise:		
Costs of takeover transaction	-	3,077
Write back of impairment provision		(7,860)
		(4,783)

In the prior year, the costs of the takeover transaction related to professional advice to the Company in connection with the offer and share acquisition whereby KSE UK Inc. acquired a controlling interest in the shares of the Company.

Also in the prior year, the write back of the impairment provision related to the development site at Queensland Road.

The carrying value of the site was increased to reflect the value expected to be realised on completion of the sale of the site.



4. Operating expenses (continued)

Other operating charges include:	2012 £000's	2011 £000's
Auditor's remuneration		
- audit of the company's annual accounts	20	20
- audit of the subsidiaries pursuant to legislation	129	125
Total audit fees	149	145
- other services	72	104
- tax services	96	119
Total non-audit fees	168	223
Operating lease payments		
- plant and machinery	166	150
- other	694	698
Profit on disposal of tangible fixed assets	(12)	(35)

5. Net finance charges

Interest payable and similar charges:	2012 £000's	2011 £000's
Bank loans and overdrafts	16	34
Fixed/ floating rate bonds	13,265	13,462
Other	385	341
Costs of raising long term finance	785	937
	14,451	14,774
Finance costs capitalised		
Total interest payable and similar charges	14,451	14,774
Interest receivable	(955)	(566)
Net finance charges	13,496	14,208



6. Employees

The average number of persons employed by the Group during the year was:	2012 Number	Number
Playing staff	70	70
Training staff	55	47
Administrative staff	271	248
Ground staff	100	89
	496	<u>454</u>

In addition the Group used on average 845 temporary staff on match days (2011 – 834).

Staff costs:	£000's	£000's
Wages and salaries	123,298	109,578
Social security costs	16,321	13,340
Other pension costs	3,829	1,483
	143,448	124,401

7. Directors' emoluments

		2012						
	Salary/fees £000's	Bonus £000's	Benefits £000's	Sub total £000's	Pension £000's	Total £000's	Total £000's	
PD Hill Wood	65	-	2	67	-	67	67	
KJ Friar OBE	298	250	23	571	-	571	677	
DD Fiszman	-	-	-	-	-	-	24	
Sir Chips Keswick	25	-	-	25	-	25	25	
Lord Harris of Peckham	-	-	-	-	-	-	-	
l Gazidis	1,366	675	9	2,050	100	2,150	1,729	
ES Kroenke	25		-	25		25	25	
	1,779	925	34	2,738	100	2,838	2,547	

In both the current and prior year, Lord Harris of Peckham waived director's fees of £25,000 and the Group donated this amount to appropriate charities.

In addition, the pension charge for the year (note 6) includes £1.02 million in relation to K.J.Friar OBE, being part of the deficit in the defined benefit section of the Football League Pension and Life Assurance Scheme.





8. Tax on profit on ordinary activities

	2012 £000's	2011 £000's
UK corporation tax charge at 25.67% (2011 – 27.67%)	451	4,836
Under provision in respect of prior years	32	247
Total current taxation	483	5,083
Deferred taxation (see note 19)		
Origination and reversal of timing differences	9,218	(475)
Impact of change in tax rate	(2,480)	(2,489)
(Over)/under provision in respect of prior years	(226)	24
Total tax charge on profit on ordinary activities	6,995	2,143

From 1 April 2012 the rate of UK corporation tax was reduced from 26% to 24%. The Group's deferred tax liabilities have been revalued based on the 24% rate. The impact of the rate change is a deferred tax credit of £2.5 million.

2012 2011 f000's f000's

The differences between the total current tax shown above and the amount calculated by applying the standard rate of UK corporation tax to the profit before tax are as follows:

Group profit on ordinary activities before tax	36,588	14,776
Tax on Group profit on ordinary activities before tax at standard UK corporation tax rate of 25.67% (2011 – 27.67%)	9,392	4,089
Effects of:		
Capital allowances in excess of depreciation	(48)	190
Roll-over relief on player registrations	(10,867)	159
Other timing differences	1,062	126
Non taxable income/expenses not deductible	912	272
Adjustments to tax charge in respect of prior years	32	247
Group current tax for the year	483	5,083

Full provision has been made for the deferred tax liabilities related to the roll-over of profits on sale of player registrations into the tax cost of new qualifying player registrations (see note 19).

The Group tax charge in future years may be affected by the legislation relating to taxation of profits on disposal of intangible assets, including player registrations, and rollover relief thereon.



The Finance Act 2012, which provides for a reduction in the main rate of corporation tax to 23% effective from 1 April 2013, was substantively enacted on 3 July 2012. As this legislation was not substantively enacted at the balance sheet date, the rate reduction is not reflected in these financial statements. This is in accordance with FRS 21, as the rate change is a non-adjusting event occurring after the reporting period. The impact of the rate reduction will be reflected in the next reporting period when it is estimated to reduce the Group's deferred tax liability at 31 May 2012 by £1.6 million.

9. Earnings per share

Earnings per share (basic and diluted) are based on the weighted average number of ordinary shares of the Company in issue being 62,217 shares (2011 - 62,217 shares).

Short

10. Tangible fixed assets

	Freehold properties £000's	Leasehold properties £000's	Plant and equipment £000's	Total £000's
Group Cost				
At 1 June 2011	399,579	6,509	87,388	493,476
Additions	4,463	99	2,713	7,275
Transfers	(3,086)	-	3,086	-
Disposals			(689)	(689)
At 31 May 2012	400,956	6,608	92,498	500,062
Depreciation				
At 1 June 2011	28,978	2,781	30,289	62,048
Charge for the year	5,587	306	5,646	11,539
Disposals			(682)	(682)
At 31 May 2012	34,565	3,087	35,253	72,905
Net book value				
At 31 May 2012	366,391	3,521	57,245	427,157
At 31 May 2011	370,601	3,728	57,099	431,428

Expenditure of £3.1 million, being part of the refurbishment works carried out in the Club Tier of Emirates Stadium during the year ended 31 May 2011, has been reclassified from freehold properties to plant and equipment.

At 31 May 2012 the Group had contracted capital commitments of £6.2 million (2011 - £6.3 million).

The cost of fixed assets includes £38.6 million of interest costs which were incurred on the stadium financing bank facilities during the periods when Emirates Stadium was under construction. The capitalisation of interest ceased in 2006 when Emirates Stadium came into use.



11. Intangible fixed assets

	£000's
Cost of player registrations	
At 1 June 2011	138,322
Additions	78,283
Disposals	(26,920)
At 31 May 2012	189,685
Amortisation of player registrations	
At 1 June 2011	82,605
Charge for the year	36,802
Impairment	5,517
Disposals	(20,947)
At 31 May 2012	103,977
Net book value	
At 31 May 2012	85,708
At 31 May 2011	55,717

The figures for cost of player registrations are historic cost figures for purchased players only. Accordingly, the net book amount of player registrations will not reflect, nor is it intended to, the current market value of these players nor does it take any account of players developed through the Group's youth system.

The directors consider the net realisable value of intangible fixed assets to be significantly greater than their book value.

12. Investments

		•
Investment in joint venture	2012 £000's	2011 £000's
Investment at cost	20,000	20,000
Accumulated share of profit of joint venture	2,326	1,648
Adjustment to eliminate unrealised profit on sale of intangible assets	(20,000)	(20,000)
Share of joint venture	2,326	1,648

Group



The joint venture represents an interest in Arsenal Broadband Limited, a company incorporated in Great Britain and engaged in running the official Arsenal Football Club internet portal. The Group owns all of the 20,000,001 Ordinary "A" shares of £1 each and the one "C" share of £1 issued by Arsenal Broadband Limited and controls 50 per cent of the voting rights.

The Group's share of the net assets included in the audited balance sheet of Arsenal Broadband Limited for the year ended 31 May 2012 is as follows:

	2012 £000's	2011 £000's
Fixed assets	417	321
Current assets	3,292	2,669
Liabilities	(1,383)	(1,342)
	2,326	1,648
Investments in subsidiary undertakings		Company £000's
Balance at 1 June 2011 and 31 May 2012		30.059

The Company has the following principal subsidiary companies (of which those marked * are indirectly held):

	Country of incorporation	Proportion of shares owned	Principal activity
Arsenal (AFC Holdings) Limited	Great Britain	100%	Share holding
The Arsenal Football Club plc*	Great Britain	100%	Professional football club
Arsenal (Emirates Stadium) Limited*	Great Britain	100%	Property development
Arsenal Overseas Limited*	Jersey	100%	Retail operations
Arsenal Securities plc*	Great Britain	100%	Financing
Arsenal Stadium Management Company Limited*	Great Britain	100%	Stadium operations
ATL (Holdings) Limited	Great Britain	100%	Share holding
Ashburton Trading Limited*	Great Britain	100%	Property development
HHL Holding Company Limited	Great Britain	100%	Share holding
Highbury Holdings Limited*	Great Britain	100%	Property holding
Ashburton Properties (Northern Triangle) Limited*	Great Britain	100%	Property development
Arsenal Ladies Limited*	Great Britain	100%	Ladies football



13. Stock - development properties

Properties are held for resale and are recorded at the lower of cost and net realisable value. The directors consider the net realisable value of development property stocks to be greater than their book value.

14. Debtors

	Group		Co	mpany
	2012 £000's	2011 £000's	2012 £000's	2011 £000's
Amounts recoverable within one year				
Trade debtors	20,394	10,032	-	-
Other debtors	14,347	3,182	-	-
Prepayments and accrued income	17,591	14,221		2
	52,332	27,435		2
Amounts recoverable in more than one year				
Other debtors	3,570	-	-	-
Amount due from group undertakings	-	-	133,001	131,259
Prepayments and accrued income	1,631	2,214		
	5,201	2,214	133,001	131,259

Other debtors include £16.5 million in respect of player transfers (2011 - £0.7 million).



FOR THE YEAR ENDED 31 MAY 2012

15. Cash and short-term deposits

	G	roup	Co	ompany
	2012 £000's	2011 £000's	2012 £000's	2011 £000's
Debt service reserve accounts	33,538	31,687	-	-
Other accounts	120,087	128,542	6,517	10,384
	153,625	160,229	6,517	10,384

The Group is required under the terms of its fixed rate bonds and floating rate bonds to maintain specified amounts on bank deposit as security against future payments of interest and principal. Accordingly the use of these debt service reserve accounts is restricted to that purpose. Included in other accounts is a balance of £1.0 million (2011 - £4.5 million) which is held in connection with the site works at Queensland Road. The use of this deposit is restricted to that purpose and Newlon Housing Trust is a joint signatory. The Group uses short-term bank treasury deposits as a means of maximising the interest earned on its cash balances.

	Group		Co	ompany
	2012 £000's	2011 £000's	2012 £000's	2011 £000's
Cash at bank and in hand	29,272	115,509	17	4
Short-term deposits	124,353	44,720	6,500	10,380
	153,625	160,229	6,517	10,384

16. Creditors: amounts falling due within one year

	Group		Company	
	2012 £000's	2011 £000's	2012 £000's	2011 £000's
Fixed rate bonds - secured	5 , 937	5,583	-	-
Trade creditors	10,983	10,324	-	-
Corporation tax	200	4,612	-	6
Other tax and social security	17,312	16,867	-	-
Other creditors	23,915	9,717	-	-
Accruals and deferred income	86,812	84,001	22	2,522
	145,159	131,104	22	2,528

Other creditors, above and as disclosed in note 17, include £23.6 million (2011 - £10.7 million) in respect of player transfers.



17. Creditors: amounts falling due after more than one year

		Group	(Company
	2012 £000's	2011 £000's	2012 £000's	2011 £000's
Fixed rate bonds - secured	166,640	172,713	-	-
Floating rate bonds - secured	52,856	52,999	-	-
Debenture loans	27,110	26,761	12,680	12,331
Amounts due to group undertakings	-	-	1,786	1,786
Other creditors	4,772	5,802	-	-
Grants	3,989	4,137	-	-
Deferred income	12,699	13,500		
	268,066	275,912	14,466	14,117
Debenture loans comprise:				
Par value of debentures plus accumulated interest	27,421	27,072	12,991	12,642
Costs of raising finance	(311)	(311)	(311)	(311)
	27,110	26,761	12,680	12,331

Under the issue terms debentures with a par value of £14,430,000 are repayable at par after 130 years and these debentures are interest free. Debentures with a par value of £10,224,000 are repayable at the option of the debenture holders in 16 years and carry cumulative compound interest at 2.75% per annum.

The fixed rate bonds above and disclosed in note 16 comprise:	2012 £000's	2011 £000's
Fixed rate bonds	177,220	183,428
Costs of raising finance	(4,643)	(5,132)
	172,577	178,296
Due within one year	5,937	5,583
Due after more than one year	166,640	172,713
	172,577	178,296



The fixed rate bonds bear interest at 5.1418% per annum.

The floating rate bonds above comprise: 2012 2011 £000's £000's Floating rate bonds 50,000 50,000 Interest rate swap 5,365 5,645 Costs of raising finance (2,509)(2,646)52,856 52,999 Due within one year 52,999 Due after more than one year 52,856 52,999 52,856 The floating rate bonds bear interest at LIBOR for three month deposits plus a margin of 0.22% and the Group has entered

The floating rate bonds bear interest at LIBOR for three month deposits plus a margin of 0.22% and the Group has entered into interest rate swaps which fix the LIBOR element of this cost at 5.75%.

The costs of raising debt finance, in the form of fixed and floating rate bonds, are amortised to the profit and loss account over the term of the bonds. The amortisation charge for the year was £626,000 (2011 - £642,000).

The fixed rate bonds and floating rate bonds are guaranteed as to scheduled payments of principal and interest by certain members of the Group and by Ambac Assurance UK Limited. The Group pays Ambac Assurance UK Limited annual guarantee fees at a rate of 0.65% of fixed rate bond principal outstanding and 0.65% of the floating rate bond principal outstanding.

The Group's fixed rate bonds and floating rate bonds are secured by a mixture of legal mortgages and fixed charges on certain freehold and leasehold property and certain plant and machinery owned by the Group, by fixed charges over certain of the Group's trade debtors, by fixed charges over £49.6 million (2011 - £59.5 million) of the Group's bank deposits, by legal mortgages or fixed charges over the share capital and intellectual property rights of certain subsidiary companies and fixed and floating charges over the other assets of certain subsidiary companies.

The Group's financial liabilities/debt is repayable as follows:	2012 £000's	2011 £000's
Between one and two years	6,900	6, 545
Between two and five years	23,026	21,842
After five years	218,170	225,904
	248,096	254,291
Within one year	6,545	6,209
Total debt	254,641	260,500



18. Derivative financial instruments

The Group's financial instruments comprise mainly of cash and bank balances, fixed and floating rate bonds, debentures and various items, such as trade debtors and trade creditors, that arise directly from its operations. The main purpose of these financial instruments is to provide finance for the Group's operations. The main risks arising from the Group's financial instruments are interest rate, liquidity and foreign currency risks and the Board reviews and agrees its policy for managing these risks.

The Group has entered into interest rate swaps the purpose of which is to minimise its exposure to interest rate risk.

The Group has entered into forward exchange contracts the purpose of which is to minimise its exposure to exchange rate risk in relation to certain Euro denominated receivables. The Group does not hold or issue derivative financial instruments for speculative purposes.

The numerical disclosures in this note deal with financial assets and liabilities as defined in Financial Reporting Standard 13 "Derivatives and other financial instruments: Disclosures" ("FRS 13"). As permitted by FRS 13, short-term debtors and creditors have been excluded from the disclosures (other than the currency disclosures).

Interest rate profile

After taking into account these interest rate swaps, the interest rate profile of the Group's financial liabilities at 31 May 2012 was as follows:

	Fixed rate 2012 £000's	Floating rate 2012 £000's	Interest free 2012 £000's	Total 2012 £000's	Weighted average fixed rate %	Weighted average period for which rate is fixed yrs
Bonds - fixed rate	177,220	-	-	177,220	5.6	17
Bonds - floating rate	50,000	-	-	50,000	6.6	19
Debenture loans	12,991	-	14,430	27,421	2.8	16
	240,211	-	14,430	254,641		



The interest rate profile at 31 May 2011 for comparative purposes was:

	Fixed rate 2011 £000's	Floating rate 2011 £000's	Interest free 2011 £000's	Total 2011 £000's	Weighted average fixed rate %	Weighted average period for which rate is fixed yrs
Bonds - fixed rate	183,428	-	-	183,428	5.6	18
Bonds - floating rate	50,000	-	-	50,000	6.6	20
Debenture loans	12,642	-	14,430	27,072	2.8	17
	246,070	-	14,430	260,500		

The Group's bank deposits earn interest at rates linked to LIBOR. The Group's other financial assets, comprising mainly debtor balances, do not earn interest.

In addition to the above, the Group has commitments under letters of credit, as disclosed in note 27, of £0.3 million (2011 - £0.3 million) on which interest is currently paid at a fixed rate of 1%.

Borrowing facilities

The Group had undrawn committed borrowing facilities at the balance sheet date, in respect of which all conditions precedent had been met, as follows:

	2012 £000's	2011 £000's
Expiring in: One year or less	50,000	55,000

Fair values

The fair value of all financial instruments at 31 May 2011 and 2012, other than interest rate swaps and forward exchange contracts as disclosed below, was not materially different from their book value.

Derivative financial instruments held to manage the Group's foreign exchange/interest rate profile:	Book value 2012 £000's	Fair value 2012 £000's	Book value 2011 £000's	Fair value 2011 £000's
Interest rate swaps	-	(18,127)	-	(14,744)
Forward exchange contracts		105	-	(370)



18. Derivative financial instruments (continued)

The fair value of interest rate swaps have been determined by reference to relevant market data and the discounted value of expected cash flows arising from the transactions. The Group makes a credit risk adjustment by considering its own credit worthiness when determining the fair value of the swaps.

Changes in the fair value of interest rate swaps, which are used as hedges, are not recognised in the financial statements until the hedged position matures.

An analysis of these unrecognised gains and losses is as follows:	2012 £000's	2011 £000's
Unrecognised losses at start of year	(15,114)	(14,915)
Unrecognised losses arising in year	(2,908)	(199)
Unrecognised losses at end of year	(18,022)	(15,114)
Of which:		
Losses expected to be recognised in 2012/13	105	(370)
Losses expected to be recognised later than 2012/13	(18,127)	(14,744)
	(18,022)	(15,114)

Foreign currencies

Included in cash and short term deposits are amounts of £6.6 million (2011 - £6.1 million) denominated in Euros.

The Group has entered into certain foreign currency contracts which hedge its exposure to exchange rate fluctuations and provide for the future conversion of up to \leq 34.9 million at rates ranging from £1: \leq 1.16 to \leq 1.27. Gains and losses on these contracts are not recognised until the exposure being hedged is itself recognised.

Included in other debtors are amounts of £4.6 million (2011 - £0.3 million) denominated in Euros.

Included in prepayments and accrued income are amounts of £8.8 million (2011 - £7.5 million) denominated in Euros.

Included in other creditors are amounts of £8.9 million (2011 - £0.3 million) denominated in Euros and £0.0 million (2011 - £0.2 million) denominated in US dollars. Included in provisions are amounts of £4.1 million (2011 - £3.9 million) denominated in Euros and £0.5 million (2011 - £0.6 million) denominated in US dollars.



FOR THE YEAR ENDED 31 MAY 2012

19. Provisions for liabilities and charges

	Group		
	2012 £000's	2011 £000's	
Pensions provision (see note 29 (b))	2,993	970	
Deferred taxation	38,756	32,247	
Transfers	13,103	5,057	
	54,852	38,274	

The transfers provision relates to the probable additional transfer fees payable based on the players concerned achieving a specified number of appearances. In this respect, new provisions of £12.7 million were made during the year, £4.7 million of provisions were reclassified as creditors and £0.0 million of provisions were cancelled as no longer required.

The deferred tax charge for the year was £6.5 million (see note 8) (2011 – credit of £2.9 million).

		Group
Deferred tax provision	2012 £000's	2011 £000's
Accelerated capital allowances	13,451	14,240
Capitalised interest	8,854	9,779
Rollover relief on player registrations	18,157	9,188
Other timing differences	(1,706)	(960)
Total provision for deferred taxation	38,756	32,247

20. Called up share capital

Authorised	2012 Number	2011 Number	
Ordinary shares of £1 each	62,217	62,217	
Subscriber ordinary shares of £1 each	2	2	
Redeemable preference shares	49,998	49,998	
Alloted, issued and fully paid	£	£	
Subscriber Ordinary shares of £1 each	2	2	
Ordinary shares of £1 each	62,217	62,217	

The two Subscriber Ordinary shares carry no right to vote or to income and a deferred right to a return of capital paid up.



21. Share premium

Balance at 1 June 2011 and 31 May 2012	29,997	29,997

Group £000's

Group

Company £000's

Merger

Company

22. Other reserves

Group	reserve £000's
Balance at 1 June 2011 and 31 May 2012	26,699

23. Profit and loss account

	Profit and loss account £000's	Profit and loss account £000's
Balance at 1 June 2011	211,197	125,000
Profit for the year	29,593	30
Balance at 31 May 2012	240,790	125,030

24. Reconciliation of movement in shareholders' funds

	2012 £000's	2011 £000's
Profit for the year	29,593	12,633
Opening shareholders' funds	267,955	255,322
Closing shareholders' funds	297,548	267,955



25. Notes to the consolidated cash flow statement

(a) Reconciliation of operating profit to net cash inflow from operating activities

	2012 £000's	2011 £000's
Operating (loss)/profit	(16,324)	21,906
Amortisation of player registrations	36,802	21,658
Impairment of player registrations	5,517	-
Profit on disposal of tangible fixed assets	(12)	(35)
Depreciation (net of grant amortisation)	11,391	12,498
(Increase)/decrease in stock	(4,702)	13,068
(Increase)/decrease in debtors	(11,894)	4,500
Increase/(decrease) in creditors	6,916	(20,453)
Net cash inflow from operating activities	27,694	53,142

(b) Reconciliation of net cash flow to movement in net debt

	2012 £000's	2011 £000's
(Decrease)/increase in cash in the year	(86,237)	81,962
Increase/(decrease) in short-term deposits in the year	79,633	(49,340)
(Decrease)/increase cash and short-term deposits in the year	(6,604)	32,622
Cash outflow from change in debt	6,208	5,890
Change in net debt resulting from cash flows	(396)	38,512
Change in debt resulting from non cash flows	(695)	(700)
Net debt at start of year	(97,827)	(135,639)
Net debt at end of year	(98,918)	(97,827)

As disclosed in note 15, a bank balance of £1.0 million (2011 - £4.5 million), included within net debt, is held in connection with Queensland Road site works.



(d) Gross cash flows

25. Notes to the consolidated cash flow statement (continued)

(c) Analysis of changes in net debt

	At 1 June 2011 £000's	Non cash changes £000's	Cash flows £000's	At 31 May 2012 £000's
Cash at bank and in hand	115,509	-	(86,237)	29,272
Short-term deposits	44,720		79,633	124,353
	160,229	-	(6,604)	153,625
Debt due within one year (bonds)	(5,583)	-	(354)	(5,937)
Debt due after more than one year (bonds)	(225,712)	(346)	6,562	(219,496)
Debt due after more than one year (debentures)	(26,761)	(349)		(27,110)
Net debt	(97,827)	(695)	(396)	(98,918)

Non cash changes represent £626,000 in respect of the amortisation of costs of raising finance, £349,000 in respect of rolled up, unpaid debenture interest and £280,000 in respect of amortisation of the premium on certain of the Group's interest rate swaps.

(4) 61000 61011 110110	2012 £000's	2011 £000's
Player registrations		
Payments for purchase of players	(57,406)	(28,561)
Receipts from sale of players	55,621	27,033
	(1,785)	(1,528)
Returns on investment and servicing of finance		
Interest received	832	565
Finance charges paid	(13,903)	(17,785)
	(13,071)	(17,220)
Capital expenditure		
Payments to acquire tangible fixed assets	(8,629)	(9,581)
Receipts from sale of tangible fixed assets	19	35
	(8,610)	(9,546)
Financing		
Repayment of borrowings	(6,208)	(5,890)
Total debt financing	(6,208)	(5,890)



26. Leasing commitments

Commitments due under operating leases for the period to 31 May 2013 are in respect of:

	2012		2011	
	Land and buildings £000's	Other £000's	Land and buildings £000's	Other £000's
Leases expiring in:				
One year or less	-	14	-	25
Two to five years	54	155	50	125
Over five years	937		654	
	991	169	704	150

27. Commitments and contingent liabilities

Under the conditions of certain transfer agreements in respect of players purchased, further transfer fees will be payable to the vendors in the event of the players concerned making a certain number of First Team appearances or in the event of certain other future events specified in the transfer agreements. In accordance with the Group's accounting policy for transfer fees, any additional fees which may be payable under these agreements, will be accounted for in the year that it becomes probable that the number of appearances will be achieved or the specified future events will occur. The maximum potential liability, in respect of contracts in force at the year end date, is £7.8 million (2011 - £12.5 million).

The Group has commitments outstanding under letters of credit, issued to guarantee its performance of certain future contractual obligations in relation to its new stadium and property development projects, of £0.3 million (2011 - £0.3 million). Provision has been made in the accounts for those costs incurred under these contractual obligations by the balance sheet date. When these liabilities are paid, the commitment outstanding under letters of credit will be reduced accordingly.

28. Related party transactions

The Group had the following transactions with Arsenal Broadband Limited in the year:-

	2012 Income/ (charge) £000's	2011 Income/ (charge) £000's
Provision of office services	160	134
Merchandising and advertising sales	(1,358)	(495)
Arsenal TV	(735)	(159)

At 31 May 2012 the balance owing from the Group to Arsenal Broadband Limited was £3,602,000 (2011 - £2,378,000).



29. Pensions

a) Defined contribution schemes

Total contributions charged to the profit and loss account during the year amounted to £1,207,000 (2011 - £1,443,000).

b) Defined benefit scheme

	2012 £000's	2011 £000's
Provision at start of year	970	1,176
Payments in year	(206)	(206)
Increase in provision	2,229	
Provision at end of year	2,993	970

The Group is advised of its share of the deficit in the Scheme. The most recent actuarial valuation of the Scheme was as at 31 August 2011 and indicated that the contribution required from the Group towards making good this deficit had deteriorated and was £2.94 million at 1 September 2012 (the total deficit in the Scheme at this date was £25.7 million).

Additional contributions are being charged to the profit and loss account over the remaining service life of those Arsenal employees who are members of the Scheme. The amount attributable to employees who have already retired or who have left the Group has been charged in full to the profit and loss account.

Payments for the year amounted to £206,000 and the profit and loss account charge was £2,622,000 (2011 - £40,000). The agreed revised deficit will be paid off over a period of ten years commencing September 2012 and as a result payments will increase to £255,000 per annum.

30.Post balance sheet events

Player transactions

Since the end of the financial year a subsidiary company, Arsenal Football Club plc, has contracted for the purchase and sale of various players. The net receipt resulting from these transfers, taking into account the applicable levies, is £11.3 million. These transfers will be accounted for in the year ending 31 May 2013.

31. Ultimate parent undertaking and controlling party

The ultimate parent undertaking and controlling party is KSE UK Inc., which owns 66.8% of the share capital of the Company. KSE UK Inc. is incorporated in the State of Delaware, USA, and is wholly-owned and controlled by Mr E.S. Kroenke.





	2008	2009	2010	2011	2012
Profit and Loss Account	£000's	£000's	£000's	£000's	£000's
Group Turnover	222,970	313,339	379,856	255,692	243,013
Operating profit before player trading					
and exceptional costs	48,018	58,800	60,124	38,046	23,094
Operating expenses - player registrations	(21,285)	(20,287)	(24,573)	(20,923)	(39,418)
Operating expenses - exceptional	-	-		4,783	-
Operating profit/(loss)	26,733	38,513	35,551	21,906	(16,324)
Share of results of joint venture	469	455	463	822	952
Profit on disposal of player registrations	26,458	23,177	38,137	6,256	65,456
Net interest - ordinary	(16,992)	(16,633)	(18,183)	(14,208)	(13,496)
Profit before tax	36,668	45,512	55,968	14,776	36,588
Profit after tax	25,726	35,230	60,992	12,633	29,593
Earnings per share	£413.49	£566.24	£980.31	£203.05	£475.64
Earnings per share (excluding exceptional items)	£413.49	£566.24	£980.31	£161.13	£475.64
Balance Sheet					
Tangible fixed assets	449,923	441,099	435,547	433,076	429,483
Intangible fixed assets	55,665	68,446	60,661	55,717	85,708
Net current assets/(liabilities)	(5,527)	9,768	85,631	93,348	105,275
Long term creditors and provisions	(340,961)	(324,983)	(326,517)	(314,186)	(322,918)
Net assets	159,100	194,330	255,322	267,955	297,548
Share capital	62	62	62	62	62
Share premium	29,997	29,997	29,997	29,997	29,997
Reserves	129,041	164,271	225,263	237,896	267,489
Shareholders' funds	159,100	194,330	255,322	267,955	297,548
Net assets per share	£2,557.18	£3,123.42	£4,103.73	£4,306.78	£4,782.42
Playing record					
FA Premier League	3rd	4th	3rd	4th	3rd
FA Challenge Cup	5th round	Semi final	4th round	6th round	5th round
Europe	Quarter finals Champions League	Semi final Champions League	Quarter finals Champions League	1st k/o round Champions League	1st k/o round Champions League





CLUB PARTNERS























